Supplement of Clim. Past, 15, 1913–1937, 2019 https://doi.org/10.5194/cp-15-1913-2019-supplement © Author(s) 2019. This work is distributed under the Creative Commons Attribution 4.0 License.





Supplement of

Water isotopes – climate relationships for the mid-Holocene and preindustrial period simulated with an isotope-enabled version of MPI-ESM

Alexandre Cauquoin et al.

Correspondence to: Alexandre Cauquoin (alexandre.cauquoin@awi.de)

The copyright of individual parts of the supplement might differ from the CC BY 4.0 License.

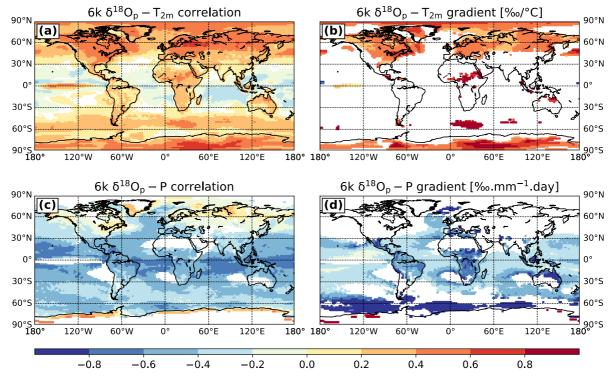


Figure S1: As Figure 8 but for 6k.

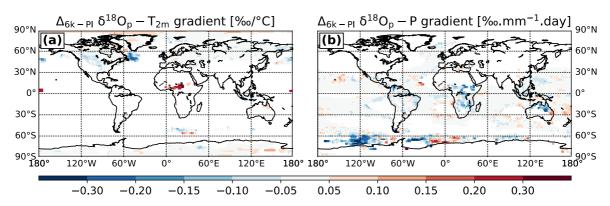


Figure S2: Distribution of the differences between the 6k $\delta^{18}O_p$ – temperature gradients and the PI ones (a). The same for the $\delta^{18}O_p$ – precipitation gradients (b).

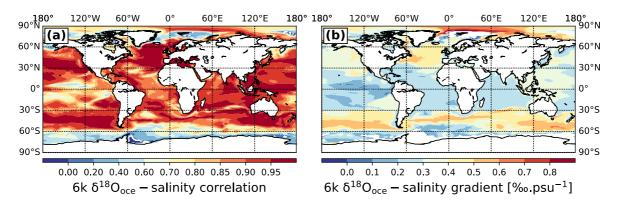


Figure S3: As Figure 9 but for 6k.

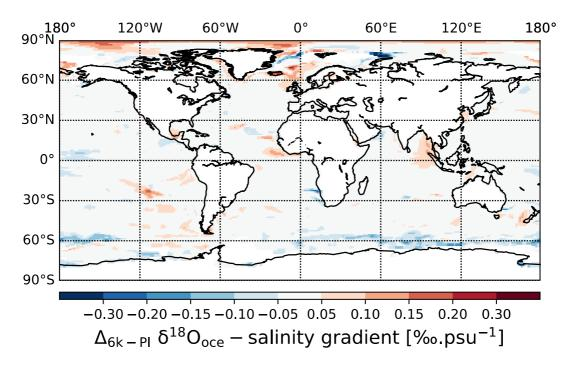


Figure S4: Distribution of the differences between the 6k δ^{18} O_{oce} – salinity gradients and the PI ones.